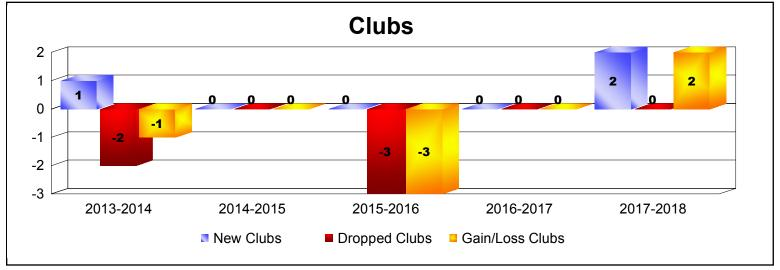
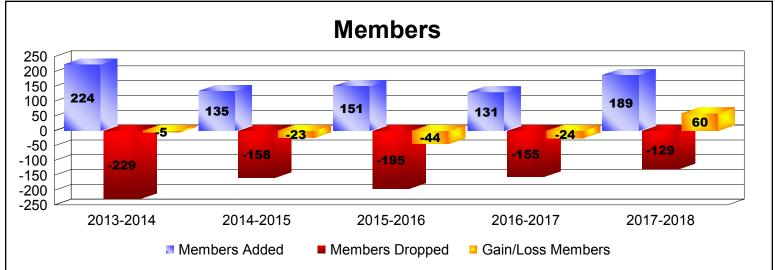
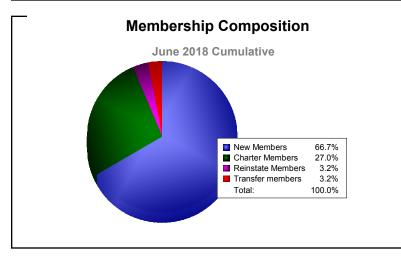
District 12 O

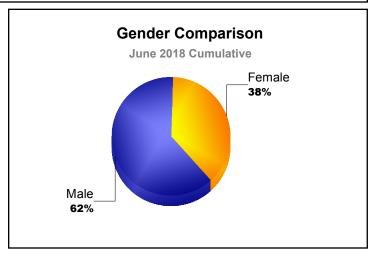
As of June 2018 Cumulative

Year	New Clubs	Dropped Clubs	Gain/ Loss Clubs	New Members	Charter Members	Reinstate Members	Transfer Members	Total Member Added	Total Members Dropped	Gain/ Loss Members
2013-2014	1	-2	-1	186	32	0	6	224	-229	-5
2014-2015	0	0	0	125	0	8	2	135	-158	-23
2015-2016	0	-3	-3	126	0	11	14	151	-195	-44
2016-2017	0	0	0	113	2	10	6	131	-155	-24
2017-2018	2	0	2	126	51	6	6	189	-129	60
Average	1	-1	0	135	17	7	7	166	-173	-7









MBR0065 Page 1 of 1 8/27/2018 9:27:01AM